The School District of Sarasota County, FL	District of Sarasota County, FL Fund Types									
Governmental Balance Sheet	Account							Memorano	lum Only	
November 30, 2016	Number	General	Debt Service	Capital Projects	Special Revenue	Food Service	Internal Service	2016-2017	2015-2016	
ASSETS										
Cash and Investments	11XX	45,428,127.76	162,010.89	63,495,456.90	1,291,836.47	4,607,502.97	42,356,763.58	157,341,698.57	134,165,041.18	
Cash with Fiscal Agent	1114		15,053,688.01	957,477.58				16,011,165.59	13,374,379.12	
Accounts Receivable	1130	96,778.31					75,000.00	171,778.31	86,069.68	
Due from Other Funds	1140	243,372.22					86.04	243,458.26	1,372,097.39	
Due from Other Agencies	1220	87,475.79		2,412,611.27				2,500,087.06	66,946.18	
Inventory	1150	757,800.83				579,024.59		1,336,825.42	1,509,384.87	
Prepaid Items	1230	952,173.97					11,305.00	963,478.97	1,051,354.55	
Total Assets		47,565,728.88	15,215,698.90	66,865,545.75	1,291,836.47	5,186,527.56	42,443,154.62	178,568,492.18	151,625,272.97	
LIABILITIES AND FUND BALANCES										
LIABILITIES										
Accounts Payable	2120	417,631.01	0.00	2,417,338.83	98,452.07	401,689.91	43,116.39	3,378,228.21	10,783,370.15	
Payroll Deductions and Withholdings	2170	136,102.96						136,102.96	562,160.78	
Estimated Liability Self Insurance	2270						12,312,501.40	12,312,501.40	8,691,082.84	
Compensated Absences	2330						16,376.58	16,376.58	15,621.64	
Deposits Payable	2220	12,700.00						12,700.00	16,700.00	
Due to Other Agencies	2230	2,120,407.15						2,120,407.15	2,052,994.82	
Due to Other Funds	2160	86.04		19,559.87	214,501.73	9,310.62		243,458.26	1,372,097.39	
Unearned Revenue	2410			2,412,561.27	910,838.08			3,323,399.35	592,730.67	
Total Liabilities		2,686,927.16	0.00	4,849,459.97	1,223,791.88	411,000.53	12,371,994.37	21,543,173.91	24,086,758.29	
FUND BALANCES										
Nonspendable		1,709,974.80				579,024.59		2,288,999.39	2,549,434.42	
Restricted		10,691,981.00	15,215,698.90	62,016,085.78	68,044.59	4,196,502.44	7,247,630.00	99,435,942.71	81,389,889.12	
Unassigned/Assigned		32,476,845.92		0.00			22,823,530.25	55,300,376.17	43,599,191.14	
Total Fund Balances	2700	44,878,801.72	15,215,698.90	62,016,085.78	68,044.59	4,775,527.03	30,071,160.25	157,025,318.27	127,538,514.68	
Total Liabilities and Fund Balances		47,565,728.88	15,215,698.90	66,865,545.75	1,291,836.47	5,186,527.56	42,443,154.62	178,568,492.18	151,625,272.97	

	General Fund								
The School District of Sarasota County, FL									
Revenue & Expenditures - Budget And Actual	Account	Budgeted	Amounts	Actual	Percentage of	Prior YTD	Difference	%	
November 30, 2016	Number	Original	Current	Amounts	Current Budget	Actual	Increase/(Decrease)	Increase/(Decrease)	
REVENUES									
Federal Direct	3100	401,446.00	401,446.00	167,201.12	41.65%	156,082.69	11,118.43	7.12%	
Federal Through State	3200	2,263,146.00	2,263,146.00	131,934.79	5.83%	149,618.03	(17,683.24)	-11.82%	
State Sources	3300	80,054,619.00	80,054,619.00	33,182,287.77	41.45%	33,327,106.83	(144,819.06)	-0.43%	
Local Sources	3400	323,189,314.00	323,189,314.00	91,290,154.85	28.25%	82,381,244.95	8,908,909.90	10.81%	
Total Revenues		405,908,525.00	405,908,525.00	124,771,578.53	30.74%	116,014,052.50	8,757,526.03	7.55%	
EXPENDITURES									
Current:									
Instruction	5000	283,813,961.00	283,813,961.00	90,790,018.85	31.99%	87,577,868.31	3,212,150.54	3.67%	
Student Support Services	6100	23,810,980.00	23,810,980.00	7,787,014.81	32.70%	7,576,250.04	210,764.77	2.78%	
Instructional Media Services	6200	4,788,074.00	4,788,074.00	1,128,187.68	23.56%	1,759,980.40	(631,792.72)	-35.90%	
Instruction and Curriculum Development Services	6300	3,001,511.00	3,001,511.00	1,086,044.61	36.18%	1,068,672.00	17,372.61	1.63%	
Instructional Staff Training Services	6400	792,818.00	792,818.00	328,084.00	41.38%	258,878.63	69,205.37	26.73%	
Instruction Related Technolgy	6500	4,712,343.00	4,712,343.00	3,492,176.29	74.11%	1,776,358.21	1,715,818.08	96.59%	
Board	7100	997,059.00	997,059.00	463,321.66	46.47%	379,705.54	83,616.12	22.02%	
General Administration	7200	2,004,833.00	2,004,833.00	581,273.40	28.99%	744,799.11	(163,525.71)	-21.96%	
School Administration	7300	19,093,213.00	19,093,213.00	6,942,444.18	36.36%	6,933,614.43	8,829.75	0.13%	
Facilities Acquisition and Construction	7410	41,081.00	41,081.00	54,357.15	132.32%	34,945.36	19,411.79	55.55%	
Fiscal Services	7500	2,100,366.00	2,100,366.00	908,398.93	43.25%	836,423.90	71,975.03	8.61%	
Food Services	7600	53,997.00	53,997.00	14,032.33	25.99%	18,436.56	(4,404.23)	-23.89%	
Central Services	7700	5,952,590.00	5,952,590.00	2,326,653.24	39.09%	2,261,634.34	65,018.90	2.87%	
Pupil Transportation Services	7800	16,346,219.00	16,346,219.00	5,486,423.19	33.56%	5,639,375.46	(152,952.27)	-2.71%	
Operation of Plant	7900	35,343,933.00	35,343,933.00	13,559,661.54	38.36%	13,383,077.19	176,584.35	1.32%	
Maintenance of Plant	8100	15,619,516.00	15,619,516.00	7,332,208.72	46.94%	6,334,032.72	998,176.00	15.76%	
Administrative Tech Services	8200	3,857,148.00	3,857,148.00	1,196,488.33	31.02%	1,799,112.31	(602,623.98)	-33.50%	
Community Services	9100	2,707,888.00	2,707,888.00	915,775.99	33.82%	853,812.33	61,963.66	7.26%	
Debt Service	9200								
Total Expenditures		425,037,530.00	425,037,530.00	144,392,564.90	33.97%	139,236,976.84	5,155,588.06	3.70%	
Excess (Deficiency) of Revenues Over (Under) Expenditures		(19,129,005.00)	(19,129,005.00)	(19,620,986.37)	102.57%	(23,222,924.34)	3,601,937.97	-15.51%	
OTHER FINANCING SOURCES (USES)									
Other Financing Sources	3700								
Transfers In	3600	20,250,661.00	20,250,661.00	5,621,994.45	27.76%	5,137,858.48	484,135.97		
Transfers Out	9700	(577,910.00)	(577,910.00)	0.00	0.00%	0.00	0.00		
Total Other Financing Sources (Uses)		19,672,751.00	19,672,751.00	5,621,994.45	28.58%	5,137,858.48	484,135.97		
Net Change in Fund Balances		543,746.00	543,746.00	(13,998,991.92)		(18,085,065.86)	4,086,073.94		
Fund Balances, Prior Year	2800	58,877,796.00	58,877,796.00	58,877,793.64	100.00%	44,840,711.13	14,037,082.51	31.30%	
Adjustment to Fund Balances	2891								
Fund Balances, Current Year	2700	59,421,542.00	59,421,542.00	44,878,801.72	75.53%	26,755,645.27	18,123,156.45	67.74%	

		Debt Service							
The School District of Sarasota County, FL									
Revenue & Expenditures - Budget And Actual	Account	Budgeted	Amounts	Actual	Percentage of	Prior YTD	Difference	%	
November 30, 2016	Number	Original	Current	Amounts	Current Budget	Actual	Increase/(Decrease)	Increase/(Decrease)	
REVENUES									
Federal Direct	3100	1,944,861.00	1,944,861.00	6,397.19	0.33%	0.00	6,397.19		
Federal Through State	3200								
State Sources	3300	1,674,655.00	1,674,655.00	0.00	0.00%	0.00	0.00		
Local Sources	3400			(2,699,068.54)		(938,167.73)	(1,760,900.81)		
Total Revenues		3,619,516.00	3,619,516.00	(2,692,671.35)	-74.39%	(938,167.73)	(1,754,503.62)		
EXPENDITURES									
Current:									
Instruction	5000								
Student Support Services	6100								
Instructional Media Services	6200								
Instruction and Curriculum Development Services	6300								
Instructional Staff Training Services	6400								
Instruction Related Technolgy	6500								
Board	7100								
General Administration	7200								
School Administration	7300								
Facilities Acquisition and Construction	7410								
Fiscal Services	7500								
Food Services	7600								
Central Services	7700								
Pupil Transportation Services	7800								
Operation of Plant	7900								
Maintenance of Plant	8100								
Administrative Tech Services	8200								
Community Services	9100								
Debt Service	9200	28,751,250.00	28,751,250.00	4,510,551.04	15.69%	4,316,509.50	194,041.54	4.50%	
Total Expenditures		28,751,250.00	28,751,250.00	4,510,551.04	15.69%	4,316,509.50	194,041.54	4.50%	
Excess (Deficiency) of Revenues Over (Under) Expenditures	3	(25,131,734.00)	(25,131,734.00)	(7,203,222.39)	28.66%	(5,254,677.23)	(1,948,545.16)	37.08%	
OTHER FINANCING SOURCES (USES)									
Transfers In	3600	27,204,065.00	27,204,065.00	4,504,153.85	16.56%	4,316,509.50	187,644.35		
Transfers Out	9700								
Total Other Financing Sources (Uses)		27,204,065.00	27,204,065.00	4,504,153.85	16.56%	4,316,509.50	187,644.35		
Net Change in Fund Balances		2,072,331.00	2,072,331.00	(2,699,068.54)	-130.24%	(938,167.73)	(1,760,900.81)		
Fund Balances, Prior Year	2800	17,914,767.00	17,914,767.00	17,914,767.44	100.00%	14,020,122.73	3,894,644.71	27.78%	
Adjustment to Fund Balances	2891								
Fund Balances, Current Year	2700	19,987,098.00	19,987,098.00	15,215,698.90	76.13%	13,081,955.00	2,133,743.90	16.31%	

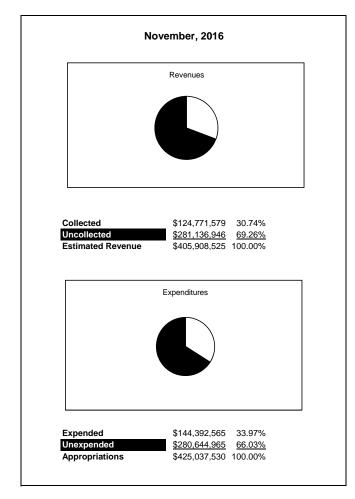
		Capital Projects							
The School District of Sarasota County, FL									
Revenue & Expenditures - Budget And Actual	Account	Budgeted	Amounts	Actual	Percentage of	Prior YTD	Difference	%	
November 30, 2016	Number	Original	Current	Amounts	Current Budget	Actual	Increase/(Decrease)	Increase/(Decrease)	
REVENUES									
Federal Direct	3100								
Federal Through State	3200								
State Sources	3300	6,055,499.00	6,055,499.00	2,524,525.87	41.69%	1,349,206.35	1,175,319.52	87.11%	
Local Sources	3400	105,260,298.00	105,260,298.00	30,939,052.86	29.39%	26,060,443.02	4,878,609.84	18.72%	
Total Revenues		111,315,797.00	111,315,797.00	33,463,578.73	30.06%	27,409,649.37	6,053,929.36	22.09%	
EXPENDITURES									
Current:									
Instruction	5000								
Student Support Services	6100								
Instructional Media Services	6200								
Instruction and Curriculum Development Services	6300								
Instructional Staff Training Services	6400								
Instruction Related Technology	6500								
Board	7100								
General Administration	7200								
School Administration	7300								
Facilities Acquisition and Construction	7410	107,965,413.00	107,965,413.00	20,972,638.83	19.43%	20,587,904.78	384,734.05	1.87%	
Fiscal Services	7500								
Food Services	7600								
Central Services	7700								
Pupil Transportation Services	7800								
Operation of Plant	7900								
Maintenance of Plant	8100								
Administrative Tech Services	8200								
Community Services	9100								
Debt Service	9200								
Total Expenditures		107,965,413.00	107,965,413.00	20,972,638.83	19.43%	20,587,904.78	384,734.05	1.87%	
Excess (Deficiency) of Revenues Over (Under) Expenditures		3,350,384.00	3,350,384.00	12,490,939.90	372.82%	6,821,744.59	5,669,195.31	83.10%	
OTHER FINANCING SOURCES (USES)									
Proceeds from Capital Lease	3724	0.00	0.00			0.00	0.00		
Transfers In	3600								
Transfers Out	9700	(52,159,006.00)	(52,159,006.00)	(10,126,148.30)	19.41%	(9,454,367.98)	(671,780.32)		
Total Other Financing Sources (Uses)		(52,159,006.00)	(52,159,006.00)	(10,126,148.30)	19.41%	(9,454,367.98)	(671,780.32)	7.11%	
Net Change in Fund Balances		(48,808,622.00)	(48,808,622.00)	2,364,791.60	-4.85%	(2,632,623.39)	4,997,414.99		
Fund Balances, Prior Year	2800	59,651,294.00	59,651,294.00	59,651,294.18	100.00%	71,939,741.76	(12,288,447.58)	-17.08%	
Adjustment to Fund Balances	2891								
Fund Balances, Current Year	2700	10,842,672.00	10,842,672.00	62,016,085.78	571.96%	69,307,118.37	(7,291,032.59)	-10.52%	

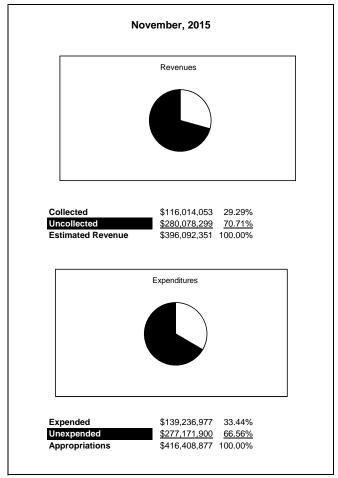
		Special Revenue						
The School District of Sarasota County, FL								
Revenue & Expenditures - Budget And Actual	Account	Budgeted	Amounts	Actual	Percentage of	Prior YTD	Difference	%
November 30, 2016	Number	Original	Current	Amounts	Current Budget	Actual	Increase/(Decrease)	Increase/(Decrease)
REVENUES								
Federal Direct	3100	1,562,326.00	1,562,326.00	481,538.98	30.82%	518,015.47	(36,476.49)	-7.04%
Federal Through State	3200	22,101,534.00	22,101,534.00	6,833,050.80	30.92%	7,245,105.29	(412,054.49)	-5.69%
State Sources	3300							
Local Sources	3400	2,322,670.00	2,322,670.00	1,633,609.72	70.33%	2,544,858.14	(911,248.42)	-35.81%
Total Revenues		25,986,530.00	25,986,530.00	8,948,199.50	34.43%	10,307,978.90	(1,359,779.40)	-13.19%
EXPENDITURES								
Current:								
Instruction	5000	15,973,242.00	15,973,242.00	5,666,294.86	35.47%	6,506,395.93	(840,101.07)	-12.91%
Student Support Services	6100	3,194,607.00	3,194,607.00	1,130,477.35	35.39%	1,125,773.42	4,703.93	0.42%
Instructional Media Services	6200	0.00	0.00	8,207.22			8,207.22	
Instruction and Curriculum Development Services	6300	885,824.00	885,824.00	202,986.38	22.91%	232,354.28	(29,367.90)	-12.64%
Instructional Staff Training Services	6400	3,471,750.00	3,471,750.00	1,174,686.01	33.84%	1,078,116.23	96,569.78	8.96%
Instruction Related Technolgy	6500	10,000.00	10,000.00	12,842.52	128.43%	393,150.82	(380,308.30)	-96.73%
Board	7100					0.00		
General Administration	7200	1,136,291.00	1,136,291.00	222,144.94	19.55%	412,124.42	(189,979.48)	-46.10%
School Administration	7300	105.00	105.00	0.00	0.00%	7,602.19	(7,602.19)	-100.00%
Facilities Acquisition and Construction	7410					23,666.82		
Fiscal Services	7500	49,950.00	49,950.00	13,334.70	26.70%	9,720.43	3,614.27	37.18%
Food Services	7600					4,215.00		
Central Services	7700	233,540.00	233,540.00	65,504.33	28.05%	52,513.69	12,990.64	24.74%
Pupil Transportation Services	7800	52,685.00	52,685.00	20,480.68	38.87%	15,197.51	5,283.17	34.76%
Operation of Plant	7900					60,741.00		
Maintenance of Plant	8100							
Administrative Tech Services	8200							
Community Services	9100	978,536.00	978,536.00	431,240.51	44.07%	386,407.16	44,833.35	11.60%
Debt Service	9200							
Total Expenditures		25,986,530.00	25,986,530.00	8,948,199.50	34.43%	10,307,978.90	(1,271,156.58)	-12.33%
Excess (Deficiency) of Revenues Over (Under) Expenditures		0.00	0.00	0.00		0.00	(88,622.82)	
OTHER FINANCING SOURCES (USES)								
Transfers In	3600							
Transfers Out	9700							
Total Other Financing Sources (Uses)		0.00	0.00	0.00		0.00	0.00	
Net Change in Fund Balances		0.00	0.00	0.00		0.00	0.00	
Fund Balances, Prior Year	2800	68,045.00	68,045.00	68,044.59		65,335.13	2,709.46	
Adjustment to Fund Balances	2891							
Fund Balances, Current Year	2700	68,045.00	68,045.00	68,044.59		65,335.13	2,709.46	

		Food Service						
The School District of Sarasota County, FL								
Revenue & Expenditures - Budget And Actual	Account	Budgeted	Amounts	Actual	Percentage of	Prior YTD	Difference	%
November 30, 2016	Number	Original	Current	Amounts	Current Budget	Actual	Increase/(Decrease)	Increase/(Decrease)
REVENUES								
Federal Direct	3100							
Federal Through State	3200	13,749,973.00	13,749,973.00	3,569,589.61	25.96%	3,451,371.10	118,218.51	3.43%
State Sources	3300	168,191.00	168,191.00	80,486.00	47.85%	0.00	80,486.00	
Local Sources	3400	4,841,894.00	4,841,894.00	2,263,063.71	46.74%	2,029,832.46	233,231.25	11.49%
Total Revenues		18,760,058.00	18,760,058.00	5,913,139.32	31.52%	5,481,203.56	431,935.76	7.88%
EXPENDITURES								
Current:								
Instruction	5000							
Student Support Services	6100							
Instructional Media Services	6200							
Instruction and Curriculum Development Services	6300							
Instructional Staff Training Services	6400							
Instruction Related Technolgy	6500							
Board	7100							
General Administration	7200							
School Administration	7300							
Facilities Acquisition and Construction	7410							
Fiscal Services	7500							
Food Services	7600	19,052,028.00	19,052,028.00	6,564,144.71	34.45%	5,838,712.98	725,431.73	12.42%
Central Services	7700							
Pupil Transportation Services	7800							
Operation of Plant	7900							
Maintenance of Plant	8100							
Administrative Tech Services	8200							
Community Services	9100							
Debt Service	9200							
Total Expenditures		19,052,028.00	19,052,028.00	6,564,144.71	34.45%	5,838,712.98	725,431.73	12.42%
Excess (Deficiency) of Revenues Over (Under) Expenditures]	(291,970.00)	(291,970.00)	(651,005.39)	222.97%	(357,509.42)	(293,495.97)	82.09%
OTHER FINANCING SOURCES (USES)								
Transfers In	3600							
Transfers Out	9700							
Total Other Financing Sources (Uses)		0.00	0.00	0.00		0.00	0.00	
Net Change in Fund Balances		(291,970.00)	(291,970.00)	(651,005.39)	222.97%	(357,509.42)	(293,495.97)	82.09%
Fund Balances, Prior Year	2800	5,426,533.00	5,426,533.00	5,426,532.42	100.00%	5,394,535.87	31,996.55	0.59%
Adjustment to Fund Balances	2891							
Fund Balances, Current Year	2700	5,134,563.00	5,134,563.00	4,775,527.03	93.01%	5,037,026.45	(261,499.42)	-5.19%

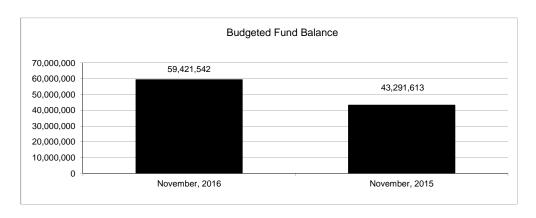
		Internal Service Fund						
The School District of Sarasota County, FL								
Revenue & Expenditures - Budget And Actual	Account	Budgeted	Amounts	Actual	Percentage of	Prior YTD	Difference	%
November 30, 2016	Number	Original	Current	Amounts	Current Budget	Actual	Increase/(Decrease)	Increase/(Decrease)
REVENUES								
Federal Direct	3100							
Federal Through State	3200							
State Sources	3300							
Local Sources	3400	55,418,693.00	55,418,693.00	25,443,231.23	45.91%	1,675,414.88	23,767,816.35	1418.62%
Total Revenues		55,418,693.00	55,418,693.00	25,443,231.23	45.91%	1,675,414.88	23,767,816.35	1418.62%
EXPENDITURES								
Current:								
Instruction	5000							
Student Support Services	6100							
Instructional Media Services	6200							
Instruction and Curriculum Development Services	6300							
Instructional Staff Training Services	6400							
Instruction Related Technolgy	6500							
Board	7100							
General Administration	7200							
School Administration	7300							
Facilities Acquisition and Construction	7410							
Fiscal Services	7500							
Food Services	7600							
Central Services	7700	56,903,687.00	56,903,687.00	17,238,616.81	30.29%	2,777,265.67	14,461,351.14	520.70%
Pupil Transportation Services	7800							
Operation of Plant	7900							
Maintenance of Plant	8100							
Administrative Tech Services	8200							
Community Services	9100							
Debt Service	9200							
Total Expenditures		56,903,687.00	56,903,687.00	17,238,616.81	30.29%	2,777,265.67	14,461,351.14	520.70%
Excess (Deficiency) of Revenues Over (Under) Expenditures	3	(1,484,994.00)	(1,484,994.00)	8,204,614.42	-552.50%	(1,101,850.79)	9,306,465.21	-844.62%
OTHER FINANCING SOURCES (USES)								
Transfers In	3600	577,910.00	577,910.00	0.00	0.00%	0.00	0.00	
Transfers Out	9700							
Total Other Financing Sources (Uses)		577,910.00	577,910.00	0.00	0.00%	0.00	0.00	
Change in Net Position		(907,084.00)	(907,084.00)	8,204,614.42	-904.50%	(1,101,850.79)	9,306,465.21	-844.62%
Net Position, Prior Year	2800	21,866,550.00	21,866,550.00	21,866,545.83	100.00%	14,393,285.25	7,473,260.58	51.92%
Adjustment to Net Position	2891							
Net Position, Current Year	2700	20,959,466.00	20,959,466.00	30,071,160.25	143.47%	13,291,434.46	16,779,725.79	126.24%

General Fund

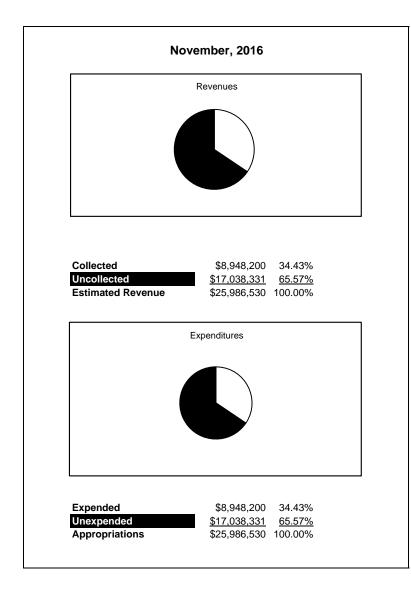





General Fund

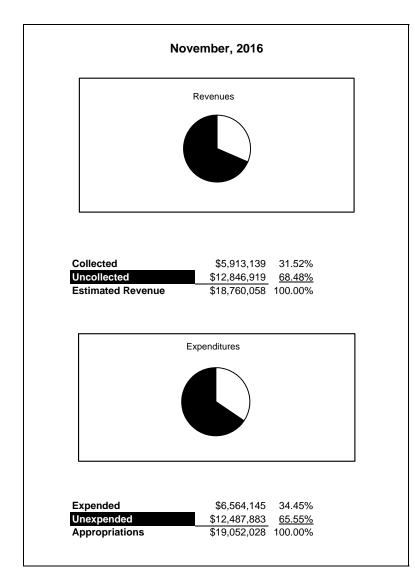



Special Revenue Fund



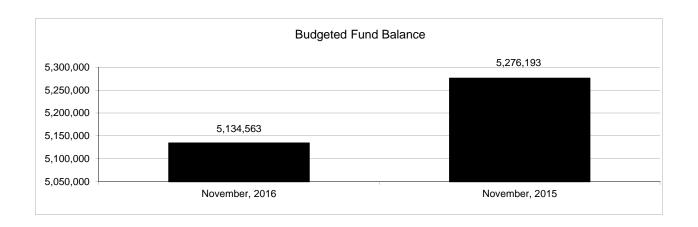


Food Service Fund

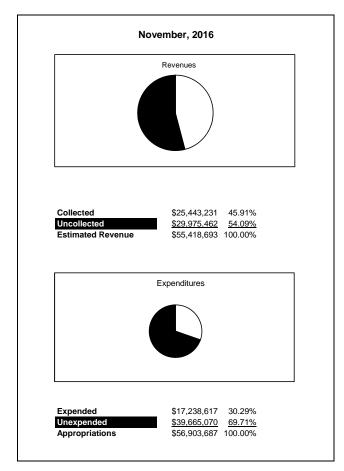


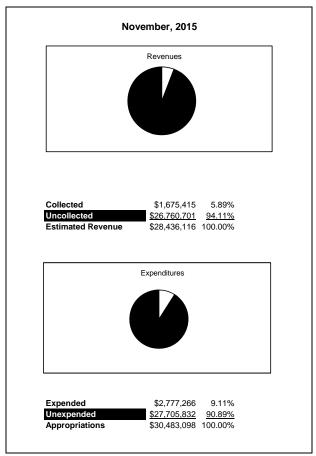


Food Service Fund



Internal Service Fund





Internal Service Fund

